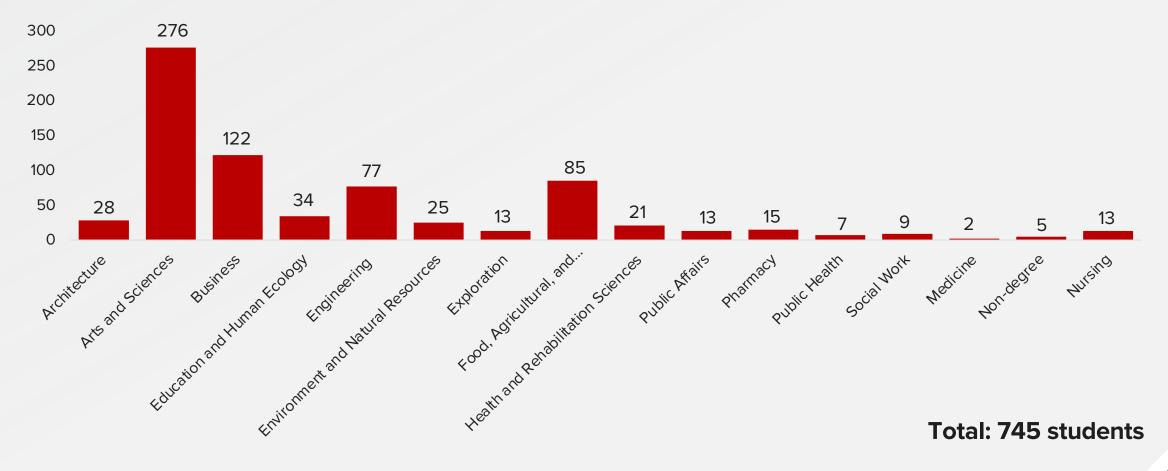


#### **EDUCATION ABROAD BY THE NUMBERS 2019-2020**

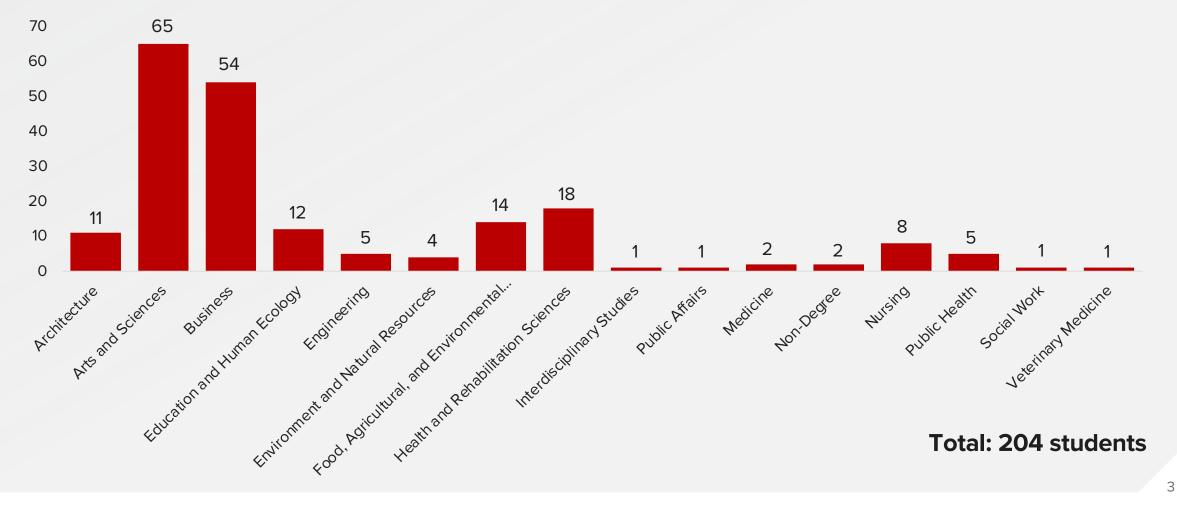
Due to COVID-19, participation counts are low. Education abroad programming was cancelled after spring break 2020.



#### EDUCATION ABROAD BY COLLEGE: UNDERGRADUATE

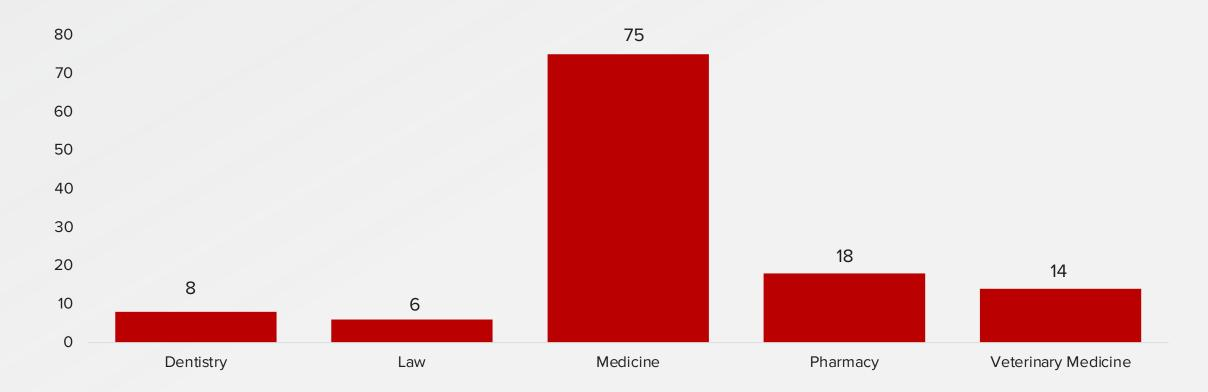


#### EDUCATION ABROAD BY COLLEGE: GRADUATE





## EDUCATION ABROAD BY COLLEGE: PROFESSIONAL



**Total: 121 students** 

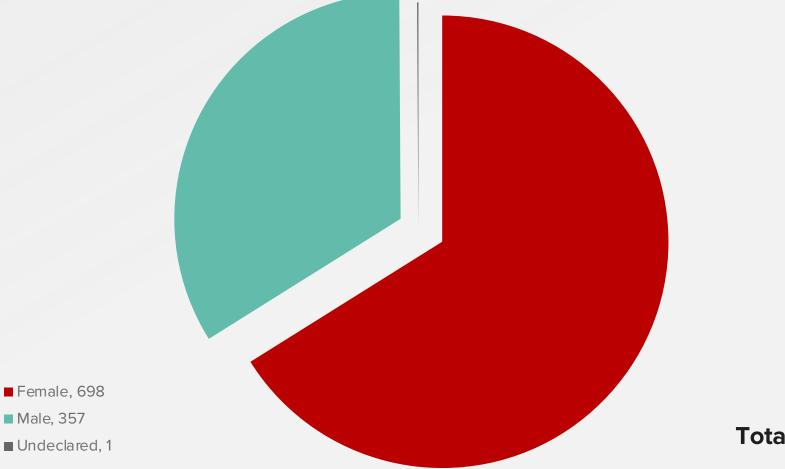


# EDUCATION ABROAD BY CAMPUS LOCATION

Columbus	Newark	Wooster	Mansfield	Marion	Lima	Total
1,042	12	0	1	0	1	1,056

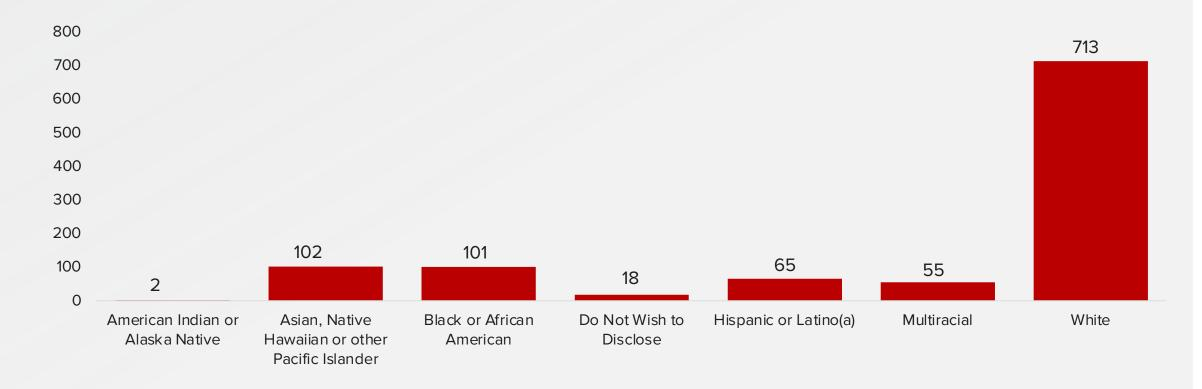


#### **EDUCATION ABROAD BY GENDER**



Total: 1,056 students

## **EDUCATION ABROAD BY ETHNICITY**



Total: 1,056 students



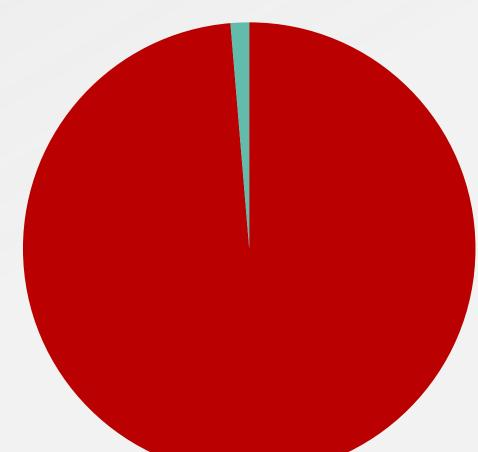
# EDUCATION ABROAD BY SPECIAL POPULATION

Honors/ Scholars	NCAA Scholarship/ Athlete Status	Veterans	ODI Scholars	First Generation Students	International Students	Used STEP Funding
286	33	26	111	165	31	261



8

## EDUCATION ABROAD BY RATES OF PARTICIPATION



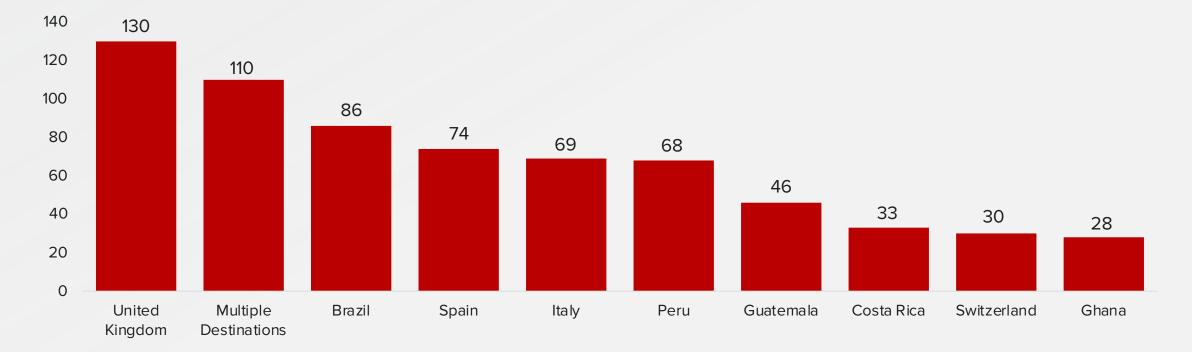
■ One program, 1,042

Two programs, 14

Total: 1,056 students



# **TOP DESTINATIONS 2019-2020**



\*A total of 1,056 students studied abroad in the 2019-2020 academic year. Participation counts will be higher than student counts to reflect the students with multiple instances of participation.

Total: 1,070 students



#### EDUCATION ABROAD BY PROGRAM LENGTH

Autumn Semester	Spring Semester	Summer Term	Academic Year	Break Programs	Summer 6W1	Summer 6W2
43	218	0	18	429	0	0

Summer 8W1	Summer 8W2	Summer 4W1	Summer 4W2	Summer 4W3	Other	Total
0	0	0	0	0	367	1,070

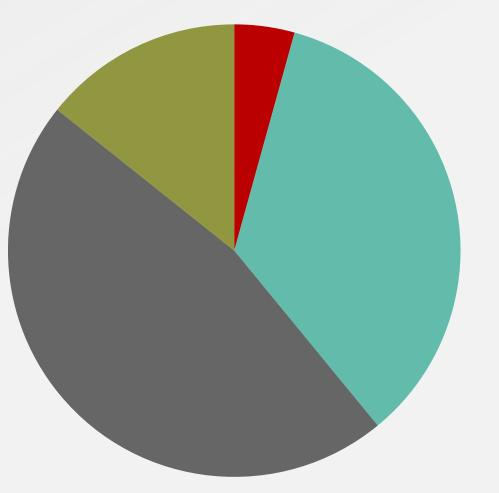
6W1: Summer Six Week Session 1 6W2: Summer Six Week Session 2 8W1: Summer Eight Week Session 1 8W2: Summer Eight Week Session 2 4W1: Summer Four Week Session 1 4W2: Summer Four Week Session 2 4W3: Summer Four Week Session 3

\*A total of 1,056 students studied abroad in the 2019-2020 academic year. Participation counts will be higher than student counts to reflect the students with multiple instances of participation.



## **EDUCATION ABROAD BY PROGRAM TYPE**

- International Exchange Program, 46
- Independent Research/Work/Service Learning/Volunteerism/Study Abroad, 372
- Faculty Led Programs, 499
- Third Party Provider/Direct Enroll Program, 153



\*A total of 1,056 students studied abroad in the 2019-2020 academic year. Participation counts will be higher than student counts to reflect the students with multiple instances of participation.

#### Total: 1,070 students



## PROGRAMMING IMPACTS DUE TO COVID-19

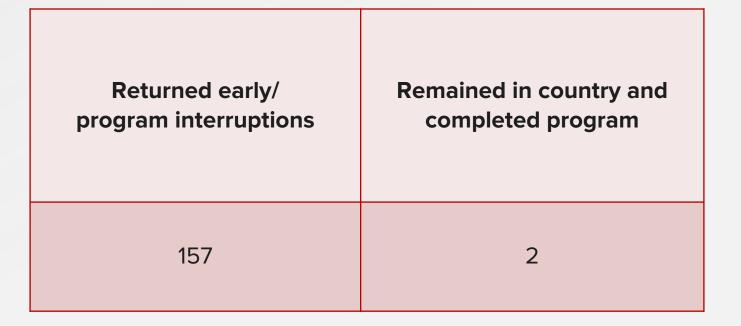


- Students remaining in program but experienced impacts to credit or experience, 159
- Students whose programs were cancelled, 1454

Total: 1,629 students



# PROGRAMMING IMPACTS DUE TO COVID-19



**Total: 159 students** 



# PROGRAMMING IMPACTS DUE TO COVID-19

Returned early and offered alternative programming to complete credit	Returned early but had completed enough programming to earn original credit	Remained in country and completed program	
122	35	2	

**Total: 159 students** 



15

#### **STUDENTS WHOSE PROGRAM WAS CANCELLED DUE TO COVID-19**

Transferred application to another term due to cancellation	Received alternative credit for cancelled program	Received no credit for intended cancelled program	
31	39	1,384	

Total: 1,454 students

# PROGRAMMING OFFERING IMPACTS DUE TO COVID-19

Spring semester programs cancelled	Spring break programs cancelled	Summer programs cancelled	Programs with early returns due to COVID-19
5	1	145	47

**Total: 198 students**